TRINITY VALLEY ELECTRIC COOPERATIVE

Horny Toad Heroes

0

0

Cook With Wine

Houston's Orange Show

JUNE 2020

Trinity Valley Hews

NECCA

San Antonio is the epicenter for Texas' comfort food

CALL TODAY FOR AVAILABILITY!

Huge Pane

nventory

H Garanee

Limited Time Only... Starting at \$2¹⁰ LF (\$65⁰⁰)


- R, U, & SSP Panels
- 26-Gauge/3' Coverage
- Multiple Colors Available
- Run to Length



www.muellerinc.com

No Warranty • Limited Availability • Prices subject to change without notice

TEXASCOOPPOWER Since 1944



FEATURES

The Lizard Brigade Experts in Texas work to revive populations of the beloved and threatened horny toad. Story by Sheryl Smith-Rodgers | Illustration by Traci Daberko

We Brake for Queso A cheese-topped tour of Tex-Mex in San Antonio, ground zero for the beloved cuisine. Story by Paula Disbrowe | Photos by Jody Horton

June 2020

FAVORITES

- 5 Letters
- 6 Currents

18 **Co-op News** Get the latest information plus energy and safety tips from your cooperative.

29 **Texas History** An Alternate Reality By Melissa Gaskill

31 **Recipes** Texas Wine Harvest

34 Focus on Texas Photo Contest: State Parks

38 **Hit the Road** *Orange Inspiration* By Chet Garner

Around Texas Event listings are suspended due to COVID-19 cancellations.

ONLINE

TexasCoopPower.com Find these stories online if they don't appear in your edition of the magazine.

Texas USA *The Legend of Old Rip* By Gene Fowler

Observations *The Cedar Choppers* By Ken Roberts

NEXT MONTH

Palo Duro Love Letters Georgia O'Keeffe's paintings captured the Panhandle; her wistful writings brought it to life.



ON THE COVER Lunch at Blue Moon Mexican Restaurant: crispy pork cutlets and tender short ribs. Photo by Jody Horton

TEXAS ELECTRIC COOPERATIVES BOARD OF DIRECTORS: Alan Lesley, Chair, Comanche; Robert Loth III, Vice Chair, Fredericksburg; Gary Raybon, Secretary-Treasurer, El Campo; Mark Boyd, Douglassville; Greg Henley, Tahoka; Billy Jones, Corsicana; David McGinnis, Van Alstyne • PRESIDENT/CEO: Mike Williams, Austin • COMMUNICATIONS & MEMBER SERVICES COMMITTEE: Marty Haught, Burleson; Bill Hetherington, Bandera; Ron Hughes, Sinton; Boyd McCamish, Littlefield; Mark McClain, Roby; John Ed Shinpaugh, Bonham; Robert Walker, Gilmer; Brandon Young, McGregor • MAGAZINE STAFF: Martin Bevins, Vice President, Communications & Member Services; Charles J. Lohrmann, Editor; Tom Widlowski, Associate Giltor; Karen Nejtek, Production Manager; Andy Doughty, Creative Manager; Elaine Sproull, Advertising Manager; Chris Burrows, Senior Communications Specialist; Grace Fultz, Print Production Specialist; Travis Hill, Communications Specialist; Megan Myers, Food Editor; Jessica Ridge, Communications Specialist; Chris Salazar, Digital Field Editor; Jane Sharpe, Senior Designer; Shanon Oelrich, Proofreader

RECHARGEABLE **Digital Hearing Aid**

Introducing the VOLT What's New from MDHearingAid...

A digital, rechargeable hearing aid that's every bit as good as the ones you'll find at expensive clinics, but at a fraction of the price.

Buy One... Get one FREE Reg \$599%

Onl

Each when vou buv a pair

VOLT Features

- Advanced Digital Technology
- Feedback Cancellation NO Whistling
- Dual Directional Microphones
- Medical Grade Quality

NEW

- No Prescription Needed
- Unparalleled 24/7 Support



Nearly invisible... No one will know you're wearing it

Doctors Are Tired of Patients Wasting Money at Over-Priced Clinics

"...this product is just as effective (if not more) than traditional overly-priced hearing aids. I will be recommending MDHearingAid to my hearing-impaired patients." - Dr. Chang

Excellent Quality-to-Price Ratio +"Quite impressive in its performance... an excellent quality-to-price ratio, and I would highly recommend it to my patients with hearing loss." - J. May, MD





he new rechargeable VOLT incorporates advanced digital technology at an outstanding price.

MD VOLT

Never Charge

a Battery Again

We include the same high-guality digital processors as hearing aids costing \$2,400 or more but eliminate the complex components not needed by 95% of the people with hearing loss. PLUS... we cut out the middleman.

Compare it to other rechargeable hearing aids and you'll find only VOLT has Feedback Cancellation and **Dual Directional Microphones** for superior performance.

Plus, we have 24/7 Technical Support and a 100% Money-Back Guarantee to ensure you're completely statisfied! No other company provides such extensive support.

Did you know most people who use one hearing aid really need two?

The brain processes signals from both ears for clarity & balanced sound so if you have hearing loss in both ears, your brain has to process two different sound and clarity levels.

SHOP AT HOME! Skip the Clinic with Remote Care

RISK-FREE MONEY-BACK GUARANTEE Hear Better Or Your Money Back! Try MDHearingAids risk free with a

100% money-back guarantee for 45 days. SFAC 100% ARAN

Call 1-800-706-9784 Today! or visit www.MDVolt.com Be sure to enter offer code KA64 to receive **FREE SHIPPING!**

LETTERS

Love and Recoiling

I know this article [A Snake To Love, April 2020] is full of truth and facts, but I'm not reading it. I don't care what kind it is or how beneficial-my (somewhat) reasonable mind just hates them. LISA FLOWERREE BIGON | VIA FACEBOOK

I hate snakes, but if they're moving away from me, I let them go. JANE TALCOTT | VIA FACEBOOK

Last summer, one was in my kitchen a foot from where I was standing while I investigated the weird noise that sounded like water running or static. I finally glanced under the counter, screamed and ran. My husband put him in a trash can and released him far away. SUZANNE ROTH FULTON | VIA FACEBOOK


I've learned to respect and give them their space. A rattler will warn vou before it strikes out of self-defense. A human snake will strike without warning out of pure malice.

JON RUNNELLS | VIA FACEBOOK

They will bite horses, cows, dogs, you name it. They are kind of like reptile land mines. SAM YEATES | VIA FACEBOOK

The rattler is one of Mother Nature's mistakes. A rattler can kill creatures, including humans, that it cannot eat. DONALD DIETZ | BOERNE BANDERA EC

Growing up in Louisiana, in my youth I dispatched poisonous snakes, usually water moccasins. As I aged, I began to see my actions as those of a person ignorant of the ecosystem.



Rattler Respect

When I laid eyes on the April cover, Mike Leggett immediately came to mind [A Snake To Love, April 2020]. I enjoyed his column so much in the Austin American-Statesman. Back in the day, I learned from him to appreciate rattlers, along with other snakes, and have always let them be because he made clear their importance in my own slice of the Hill Country ecosystem.

MELODIE GREIDER | DRIPPING SPRINGS | PEDERNALES EC

Now. I make amends for the sins of my youth by teaching my children (5 and 9) these lessons, without any animals being harmed.

You also might be pleased to know that your article has turned into a science lesson for my children while they home-school during the shelter-in-place policy of March and April. LORNE DAVISON | CEDAR PARK PEDERNALES EC

Mike Leggett repeats a dangerous myth that I have heard all my life and have been guilty of spreading myself.

I am a physician and have been involved in the treatment of coral snake bites. The stories told me by the victims caused me to research the capabilities of these small reptiles beyond what is "common knowledge." These beautiful little guys, while shy and nonaggressive, can

bite you and envenomate you in less than a heartbeat. No chewing required. **BILL CLARK | GEORGETOWN** BARTLETT EC

Recipes to the Rescue

The Zucchini Taco Boats With Chicken was an excellent recipe [Farmers Market, April 2020]. It was easy to make and made a



lot. We had enough to share with our next-door neighbors.

I appreciate these easy recipes during the COVID-19 threat. We had everything we needed to make a delicious meal during these tough times. AL MAGNESS | AUSTIN PEDERNALES EC

GET MORE TCP AT TexasCoopPower.com

Sign up for our e-newsletter for monthly updates, prize drawings and more!

We want to hear from vou!

ONLINE: TexasCoopPower.com/share EMAIL: letters@TexasCoopPower.com

MAIL: Editor, Texas Co-op Power, 1122 Colorado St., 24th Floor, Austin. TX 78701

Please include your town and electric co-op. Letters may be edited for clarity and length.




TEXAS CO-OP POWER VOLUME 76, NUMBER 12 (USPS 540-560). Texas Co-op Power is published monthly by Texas Electric Cooperatives (TEC). Periodical postage paid at Austin, TX, and at additional offices. TEC is the statewide association representing 75 electric cooperatives. Texas Co-op Power's website is TexasCoopPower.com. Call (512) 454-0311 or email editor@TexasCoopPower.com. SUBSCRIPTION PRICE is \$4.20 per year for individual members of subscribing cooperatives and is paid from equity accruing to the member. If you are not a member of a subscribing cooperative, you can purchase an annual subscription at the nonmember rate of \$7.50. Individual copies and back issues are available for \$3 each. POSTMASTER: Send address changes to Texas Co-op Power (USPS 540-560), 1122 Colorado St., 24th Floor, Austin, TX 78701. Please enclose label from this copy of Texas Co-op Power showing old address and key numbers. ADVERTISING: Advertisers interested in buying display ad space in Texas Co-op Power and/or in our 30 sister publications in other states, contact Elaine Sproull at (512) 486-6251, Advertisements in Texas Co-op Power are paid solicitations, The publisher neither endorses nor guarantees in any manner any product or company included in this publication. Product satisfaction and delivery responsibility lie solely with the advertiser. American MainStreet

© Copyright 2020 Texas Electric Cooperatives, Inc. Reproduction of this issue or any portion of it is expressly prohibited without written permission. Willie Wiredhand © Copyright 2020 National Rural Electric Cooperative Association.



Publications

CURRENTS



Heads of State

David Adickes, who created the 67-foot-tall Sam Houston statue in Huntsville, is donating 44 presidential busts that he sculpted, each 18–20 feet tall and weighing 11,000–20,000 pounds, to the H.E.A.R.T.S. VETERANS MUSEUM OF TEXAS. The museum, in HUNTSVILLE, is in the midst of a fundraising campaign to install a park and display the busts.

This is the third set of presidential busts Adickes has created. The other two were in parks in South Dakota and Virginia, though the parks have since gone, well, bust.

They are made of foam, layers of concrete and reinforced steel. Adickes, 93, has said Abraham Lincoln is his favorite and the easiest to create because his features are so distinct. Gerald R. Ford's facial features lacked sharp details, making him the hardest to depict.

INF0 > (936) 295-5959, heartsmuseum.com

NATURE

The Crape Crusader

Our February feature *Crape Murder* caught the eye of Neil Sperry, perhaps Texas' foremost expert on gardening and horticulture, who says there is hope for severely pruned crape myrtles.

"I thought you might enjoy seeing how a formerly topped crape myrtle can be restored," wrote Sperry, a member of Grayson-Collin Electric Cooperative and resident of McKinney. "Cut it flush with the ground in the winter. Let the many new sprouts regrow the first season. Thin them to 10–12 [sprouts] the second spring. Leave the 3–5 best ones to become the new trunks going into the third year."

Sperry, a board member of the Crape Myrtle Trails of McKinney, included this photo of Beverly Cain's tree in Lubbock in its third summer, below.



FINISH THIS SENTENCE

To me, being a Texan means...



► **Tell us how** you would finish that sentence. Email your short responses to letters@TexasCoopPower.com or comment on our Facebook post. Include your city and co-op.

Below are some of the responses to our April prompt: I never should have told my parents ...

I know what I'm doing. Victoria Langley | Brazoria | Jackson EC

You can send me to college, but you can't make me think. VAL LOFTIN | (ISCO | CECA

That I could fix the toilet, so there was no need to hire a plumber. ANGELA BRUCE | HUNTSVILLE | MIDSOUTH EC

About my job as a radio tower climber in Nacogdoches. ANTHONY PIWETZ | VICTORIA | NUECES EC

That a dachshund puppy "just followed me home." That was a lie! PATRICIA HEFTI | BRYAN | BRYAN TEXAS UTILITIES

To see more responses, read Currents on our website.

HISTORY LESSON

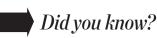
Mother of All Parks

Mother Neff State Park, one of Texas' first state parks, opened in 1937 near Temple. Check out the photos readers sent us from state parks in Focus on Texas, Page 34.

ACADEMICS

More Critter Care

The Texas Higher Education Coordinating Board in December paved the way for Texas Tech University to open the state's second veterinary school. The campus, in Amarillo, will open in 2021.



Texas A&M University opened the state's first vet school in 1916.





BY THE NUMBERS

June 3 is NATIONAL EGG DAY. Texas chickens produced more than **6 billion** eggs in 2018.*

*6,108,500,000 to be eggsact.

I N OS TC

SCOTT

BUST:

BY SHERYL SMITH-RODGERS ILLUSTRATION BY TRACI DABERKO

EXPERTS AROUND THE STATE ARE TRYING TO REVIVE POPULATIONS OF THE BELOVED AND THREATENED

HORNY TOAD

THE LIZARD BRIGADE

INCH BY INCH, wildlife biologist balled the grassy turf around his boots. So far, several days of scouring the same plot at Mason Mountain Wildlife Management Area had turned up nothing. Still, he kept up his search. Alert to any movement, Gallagher scanned dry patches of dirt, clumps of buffalo grass and trailing morning-glory vines.

Then a spiny critter no bigger than a quarter scuttled across the clay loam. "Oh, my God," he exclaimed. "There's a horned lizard!"

The tiny reptile was the first of several that Gallagher would count in April 2019. For the first time, Texas horned lizards captive-bred at the Fort Worth Zoo in 2018 and released as hatchlings into the wild—had successfully hibernated through winter and survived into spring. Researchers celebrated the news.

"We were jazzed," says Diane Barber, the zoo's curator of ectotherms (coldblooded animals). "That meant more of the 132 that we released probably survived, too." Since 2000, she and her team, in collaboration with the Texas Parks and Wildlife Department, Texas Christian University and other Texas zoos, have pioneered care and breeding techniques for wild-caught horned lizards. Together, the coalition is working to reverse the dwindling numbers of the threatened species, which are also called horned frogs and horned toads.

More than 40 years ago, "horny toads" thrived in Texas. Back

then, the fierce-looking mini dinosaurs ranged across the state. Countless youngsters caught them near their homes. Few people realized the lizards ate the red harvester ants that bulldozed bald spots in yards and landscapes.

Enter pesticides, urbanization and fire ants, to name a few culprits. Horned lizards began to disappear. Today, they're mostly gone east of a line that can be drawn from Fort Worth to Corpus Christi. "I believe loss of habitat is the biggest reason for their decline," says Leslie Nossaman, president of the Horned Lizard Conservation Society. "Plus, people still kill harvester ants, which provide a lot of food for horned lizards."

Since 1991, the conservation society has spread awareness of 17 North American species of horned lizards, found from southern Mexico into southern Canada. Most are protected. Texas claims three species. Best known is the Texas horned lizard, designated as the state reptile in 1993. Two other species live in far west regions: the greater short-horned and the roundtail horned.

"We have permitted handlers who rehabilitate injured lizards and relocate ones that get picked up," Nossaman says. "People should never pick up horned lizards in the wild. They do not make good pets and will not survive if taken out of their environment. But if they've accidentally picked one up, we'll help them relocate it to the right habitat."

The conservation society also funds horned lizard research



and conservation projects. For example, one of six grants awarded in 2019 underwrote a pilot project that's training dogs to sniff out horned lizards in the field. "We plan to use these detection dogs to determine if a site already has an existing population of horned lizards," says Andy Gluesenkamp, director of conservation and research at the San Antonio Zoo. "They'll also help us find wild lizards for our breeding program and search for released lizards so we can monitor their success."

Conservation efforts at the zoo have focused on southern populations of horned lizards, while similar projects at the Fort Worth and Dallas zoos work with northern populations. The populations differ genetically, according to biology professor Dean Williams, who's mapped out lizard genetics across the state and leads TCU's Horny Toad Project.

MEANWHILE, Gluesenkamp aims to produce hundreds of hatchlings in the zoo's "lizard factory," a climate-controlled laboratory for breeding and rearing baby horned lizards. Females typically lay clutches of 12–30 eggs once a year. "Our plan is to release 100 young lizards per site per year for three years," he says. "Then we'll follow up with 25 hatchlings every other year." Sites must be 200–250 acres in size and encompass high-quality lizard habitat of native grasses, shrubs, harvester ants or desert termites, and few or no fire ants. So far, two locations in Blanco County are being managed for horned lizard releases.

In 2019, San Miguel Electric Cooperative donated \$10,000 toward Gluesenkamp's research. "Since the 1980s, we have surveyed for horned lizards in areas we plan to mine," says Dave Burris, fuels manager with the San Miguel Lignite Mine in Atascosa and McMullen counties. "We perform relocations for potentially affected species and also make our sites available to horned lizard researchers at Texas Christian University."

So do folks who live in Kenedy, the horned lizard capital of Texas. Oodles of the reptiles once lived in town. Though their numbers have shrunk, local love for them hasn't. "Every summer, we host scientists from TCU who do DNA studies on horned toads here in Karnes County," says Wade Phelps, a dentist who oversees the Horned Toad Club of Kenedy. "We're also carving out a horned toad habitat demonstration site in our new Escondido Creek Parkway project."

The future looks brighter for the Texas horned lizard. "They're a keystone species," notes Nathan Rains, a wildlife diversity biologist with the TPWD. "The habitat they prefer benefits quail, turkey and songbirds, too. Since we all love horned lizards, it's a win-win for everyone."

Sheryl Smith-Rodgers of Blanco spent many hours as a child playing with horned lizards found around her Corpus Christi home.

Story by Paula Disbrowe | Photos by Jody Horton

A belt-busting, cheese-topped tour of the best Tex-Mex dishes in San Antonio, ground zero for the beloved cuisine

Spend any time away from the Lone Star State, and chances are you'll begin to crave bubbling cheese-and-onion enchiladas, potent margaritas and spicy salsas. We're talking Tex-Mex, of course, the regional cuisine that was born in Texas and has become our most beloved comfort food. Although the cuisine's popularity has spread well beyond our borders, we love what we get at home.

San Antonio is the epicenter of Tex-Mex

culture and cuisine. The hearty, homey recipes there were created in restaurants run by first- and second-generation Mexican immigrants during the first third of the 20th century.

"Tex-Mex is a glorious yet overlooked cuisine," says Edmund Tijerina, contributor for *San Antonio Magazine* and former food editor for the *San Antonio Express-News*. "A lot of people look down on it because it's not 'authentic' Mexican. Here's the thing: It's not Mexican. It's Mexican American, and it reflects the history, geography and cultures of South Texas, San Antonio specifically."

The cuisine's influences are broad, Tijerina tells me, and range from the indigenous use of corn and beans and techniques of pit cooking to the processed foods of the 20th century. "There's the home cooking of South Texas and northern Mexico," he says, "simple dishes that many Mexican Americans like me grew up on, and there's the Mexican-inspired restaurant cooking created by Anglo business owners a century ago of greasy enchiladas and queso dip."

Until the early 1970s, the cuisine was generally referred to as "Mexican." Then the term Tex-Mex emerged, stuck and gained national attention, bolstering the dishes with regional pride and a sense of place.

With the enviable charge of tracking down the best incarnations of eight iconic dishes in one day, photographer Jody Horton and I left Austin before dawn and headed toward breakfast in the Alamo City.

An enchilada combination plate at Jacala.





El Milagrito Cafe

Years ago, I asked my friend Elizabeth Fauerso, a San Antonio native, where locals go for the best huevos rancheros. She sent me to El Milagrito Cafe, and it's been a favorite ever since. Since 1969, the casual, diner-style restaurant has been griddling homemade tortillas and serving breakfast and lunch plates to a loyal clientele. El Milagrito is best known for hefty breakfast plates like huevos rancheros (two eggs cooked to order, served on crispy corn tortillas and bathed in bright red sauce) served with additional tortillas (for scooping up everything else on the plate), smoky refried beans and the arguable star, *papas con chorizo*—potatoes fried with crumbled chorizo.

Huevos rancheros at El Milagrito Cafe.

Teka Molino CRISPY TACOS ≈

Established in 1937, Teka Molino is one of San Antonio's oldest restaurants. The friendly counter service and tidy, welcoming space make it easy to see why friends gather in groups and solo diners settle in with laptops. Foodie friends urged us to have crispy tacos because the real star here is the masa. The restaurant has milled its own corn since it opened, so naturally it's known for corn-centric specialties like guacamole and bean cups. The "cups" are corn tortillas shaped into a single-serving cup, fried until crisp and then filled eponymously. The crackly, flavorful shells are packed with moist, shredded chicken (or ground beef), crunchy lettuce, chopped fresh tomatoes and yellow cheese and served with stellar homemade green and red salsas.

Crispy beef tacos at Teka Molino.

Garcia's Mexican Food **CARNE GUISADA** 2

Co-owned by brothers John and Andrew Garcia, Garcia's Mexican Food is a family affair and has been a San Antonio mainstay since it opened in 1962. We arrived midmorning to find the small space dense with cowboy hats at the counter, babies in car seats and friendly banter between staff and regulars. And, of course, wafting aromas of sizzling meat.

Top sellers on Garcia's comfort-driven menu include carne guisada. Loosely defined as a beef stew, guisada is typically made with meat that's simmered in a broth thickened with roux and flavored with chiles, spices and aromatics. Andrew's son, Joseph, served us plates of the warm, tender meat in a peppery gravy. Between bites scooped up with freshly made flour tortillas, John tells me his secret is keeping it simple-simmering the meat with their signature blend of spices for an hour and a half until it is as tender as a Sunday pot roast.

Joseph Garcia serves carne guisada, a favorite at Garcia's Mexican Food.







Jacala **ENCHILADAS** 2

Rudolph Quiñones was a young GI when he and wife Adel opened Jacala in 1949. Its current location is a former grocery store that has been adorned with additional dining rooms, a patio and an outdoor courtyard. The restaurant is run by the couple's three daughters, Cynthia Klauss, Lucille Hooker and Yolanda Showalter. Jacala is as much about family memories as their award-winning enchiladas and combination plates.

"Four generations of our family have been regulars at Jacala, starting with my parents in the 1950s and continuing through today," says Therese McDevitt, a San Antonio native who worked much of her career in New York before returning home.

For McDevitt, no visit to San Antonio was complete without at least one dinner at Jacala featuring the No. 7 Ladies Special (cheese enchiladas with chili gravy and puffy tacos).

▲ The interior at Jacala; inset, co-owner Lucille Hooker.





Ray's Drive Inn PUFFY TACOS ≈

Puffy tacos—discs of masa that puff and balloon into delicate shells when friedwere born in San Antonio, though their exact origin is the stuff of local legend. The late Arturo Lopez claimed to have invented the deep-fried tacos at Ray's Drive Inn. His brother, Henry Lopez, claimed that he was the first, at Henry's Puffy Tacos.



I'm partial to Ray's because of the vintage Western setting. With its neon signage and stone- and wood-paneled walls, the restaurant looks much like it did when it was founded in 1956. To taste a textbook example of the perfect puffy, order a basket of beef or chicken, but try an avocado, too. Topped with fresh, creamy slices that balance the crunchy shell, the tacos, yellow Spanish rice, creamy pintos and pickled jalapeño create a bucket list meal. WEB EXTRAS ► Friends in Co-op Country recommend Tex-Mex favorites.

Blue Moon Mexican Restaurant FIDEO (Y PLATOS DEL DÍA) ≈

We ran through the rain to meet chef Johnny Hernandez at Blue Moon Mexican Restaurant, one of his favorite neighborhood haunts. Housed in a cheery yellow house on South Flores Street, the restaurant is known for its *fideo*, a South Texas dish of spiced vermicelli noodles and beef that's served here on Wednesdays. We followed Hernandez's lead and ordered the platos *del día*-the daily specials, crispy pork cutlets with beans and rice, cheese enchiladas with chili gravy and meltingly tender short ribs braised in guajillo chile sauce.

"Blue Moon café takes me back to my childhood days on the west side of San Antonio," Hernandez tells us. "The aroma of freshly rolled flour tortillas is heaven, and they happen to make my favorite menudo with pig's feet."

▲ Crispy pork cutlets, a daily special at Blue Moon Mexican Restaurant.

Puffy tacos at Ray's Drive Inn.

Lala's Gorditas GORDITAS ≈

Less common than tostadas or tacos, gorditas are deep-fried pockets of cornneal dough filled with savory ground beef or chicken and lettuce, tomato, and cheese.

Steven Pizzini, owner of Lala's Gorditas, has Tex-Mex in his DNA. His restaurant's namesake was his maternal grandmother and culinary muse. In 1938, Ernestine Pizzini Chapa, Steven's paternal aunt, founded the original Teka Molino and relied on her mother's recipes. After a successful run there, Steven's father, Herman Pizzini, and his Uncle Eddie opened the beloved Taco Hut in 1958, which served generations of San Antonians until it closed in 1998. The object that drew Steven back into the food business is the heart of Lala's operation—the original corn mill created by his Uncle Eddie in the 1930s.

These days, that mill gets a daily workout grinding nixtamalized corn (dry corn that's soaked in a mixture of water and lime) to create the fragrant masa used to make gordita shells. Pizzini's gorditas are packed with traditional fillings—beef or stewed chicken, lettuce, tomato, crema and a garnish of *curtido* (Salvadoran slaw).

A gordita with cabbage slaw at Lala's Gorditas.





La Fogata CHILE CON QUESO ≈

Chile con queso was our last stop and the holy grail of our tour.

With its pretty courtyard, massive wooden doors and festive atmosphere, La Fogata provides an instant holiday, no passport required. The restaurant serves authentic queso *flameado*, a dish from northern Mexico made with molten white cheese and roasted poblanos—as well as the classic Tex-Mex version made with tomatoes, green chiles and a Velveeta-like loaf of pasteurized cheese that melts into a silky smooth consistency.

One could argue the basic elements of queso are more or less the same in every restaurant, so memorable bowls are the result of the company, the setting and the flourish of a topping or two. What sets La Fogata's apart is a dollop of its smoky, fire-roasted salsa; a basket of warm, freshly fried chips; and its potent, made-to-order margaritas—each garnished with an orchid.

▲ Chile con queso at La Fogata.

Paula Disbrowe is the author of seven cookbooks, including her latest, *Thank You for Smoking*. She spent four years as a cowgirl chef on a ranch in the Texas Hill Country. She never met a flauta she didn't like.

Stimulus Window Special **NO-CONTACT** CONSULTATIONS We've never offered a deal like this before!! AVAILABLE SAVE HEZD HURRY! SALE ENDS 6/30 YOUR WINDOW PROJECT plus FOR **MONEY DOWN PAYMENTS MONTHS*** INTEREST

Please ask about our other amazing finance options. Minimum purchase required.

SCHEDULE YOUR FREE CONSULTATION!



CALL (469) 606-5229

rbaofdfw.com

*Offer not available in all areas and ends 6/30/2020 and appointment must occur within 10 days of the initial contact. Discount applies to minimum required purchase. Deferred interest for 25 months available to well qualified buyers on approved credit only with minimum monthly payment required. Financing is provided by federally insured, federal and state chartered financial institutions without regard to race, color, religion, national origin, sex or familial status. Any finance terms advertised are estimates only, and all financing is provided by third-party lenders unaffiliated with Renewal by Andersen retailers, under terms and conditions arranged directly between the customer and such lender, all subject to credit requirements. "Renewal by Andersen" and all other marks where denoted are marks of Andersen Corporation. ©2020 Andersen Corporation. All rights reserved.

Call FREE Gold CONN HISTORIC U.S. GOLD

Vintage Hoard of U.S. \$10 Gold Liberty Coins Now Available



It's one of the most significant bank hoards of U.S. gold to be discovered in years. 2,740 U.S. gold coins, each containing nearly half an ounce of pure gold, each guaranteed to be over 110 years old. And now they can be yours.

Own Timeless Treasures of American History

Every American should own vintage U.S. gold coins. They're physical pieces of our own history, dug up from American soil, melted, and struck into symbols of Liberty. This "free" money fueled rapid economic growth and prosperity. Talk about making America Great!

Today, money comes in the form of Bitcoin, or on paper that can be printed whenever supplies fall short. There's no intrinsic value there. But not with gold. As a limited resource, gold carries with it a story virtually unmatched in American history.

Each of these \$10 Gold Liberty coins have been hand selected for their Choice Uncirculated condition. Even better, they are professionally certified and graded in the desirable collector grade of Mint State-62 (MS62).

With each passing year, demand for these 90% pure gold coins continues to escalate as collectors and investors recognize that vintage U.S. gold coins have historical and numismatic value bullion gold cannot match.

Call Now and Receive a FREE Gold Guide and Patriot's Pack— Just for Calling!

Call now to learn how you can secure these historic U.S. gold coins, each at least 110 years old, at an exceptional GovMint price (limit 3 per household). Just for calling, you'll receive a FREE Gold Guide and Patriot's Pack—including a 100-year-old Lincoln Cent and a Declaration of Independence commemorative suitable for framing. Call now and you'll receive:



Hoards like this rarely come along, allowing you to buy as many as three of these historic

Limit 1 each per household

coins in Choice Uncirculated condition. Don't miss this incredible opportunity. There is no obligation to buy. Call now to secure your gold coins and receive your own Gold Guide. Call today toll-free

1-888-395-3001

Offer Code FVG144-02 Please mention this code when you call.

GovMint.com • 14101 Southcross Dr. W., Suite 175, Dept. FVG144-02 • Burnsville, Minnesota 55337

GovMint.com® is a retail distributor of coin and currency issues and is not affiliated with the U.S. government. The collectible coin market is unregulated, highly speculative and involves risk. GovMint. com reserves the right to decline to consummate any sale, within its discretion, including due to pricing errors. Prices, facts, figures and populations deemed accurate as of the date of publication but may change significantly over time. All purchases are expressly conditioned upon your acceptance of GovMint.com's Terms and Conditions (www.govmint.com/terms-conditions or call 1-800-721-0320); to decline, return your purchase pursuant to GovMint.com's Return Policy. © 2020 GovMint.com. All rights reserved.



THE BEST SOURCE FOR COINS WORLDWIDE™

FREE \$99 Binoculars, With Knife Purchase

(see details)

Límíted Collector's Edítíon

Not shown actual size.

CAN YOU HANDLE IT?

The steel of ancient warriors unfolds from a beautiful Pakkawood handle at only \$99

EXCLUSIVE

Stauer[®] 8x21

Compact

Binoculars

-a \$99 value-

with purchase of

Saga Damascus Blade

Damascus steel is the stuff of ancient legend. Treasured by mighty warriors and made using a secret technique, Damascus steel was famed for its sharpness and durability, and was known to slice gun barrels in half and separate single strands of hair in two. The secretive, ancient forging technique mixed different steel alloys to form a supersteel, creating a rippled, wavy texture, which made Damascus steel instantly recognizable.

Can you handle such a blade? You definitely can, because the modern Damascus steel of the *Saga Blade*, complete with the signature rippled texture, unfolds from a striking Pakkawood handle. Pakkawood takes it strength from combining wood with

other strength-magnifying materials to create a powerful and near-waterproof product. This mix of two masterful techniques is enhanced by engraved stainless steel at the bolster and handle end, delivering a *Saga Blade* worthy of the name for an epic price of only **\$99**.

But we don't stop there. While supplies last, we'll include a pair of \$99, 8x21 power compact binoculars *and* a genuine leather sheath **FREE** when you purchase the *Saga Damascus Blade*.

Your satisfaction is 100% guaranteed. Feel the knife in your

hands, wear it on your hip, inspect the impeccable craftsmanship of Damascus

steel. If you don't feel like we cut you a fair deal, send it back within 30 days for a complete refund of the item price.

"The most common aspects of Damascus steel knives that enthusiasts consider ideal are the aesthetics and high performance." — Knife Informer What clients are saying about Stauer Damascus knives...

"Without a doubt, this knife will always hold a special place in my heart... because of it's beauty, it's craftsmanship and it's obvious durability." — J., Hawthorne, FL

Limited Reserves. You could pay well over \$1,000 for a folding Damascus steel pocket knife, but why would you when you can enjoy the superb craftsmanship of the *Saga Blade* for only **\$99**. Damascus steel blades are a lost art form that only a handful of artisan bladesmiths have mastered. These legendary blades take time to forge and only a few are crafted each month. Don't let this beauty slip through your fingers. Call today!

Saga Damascus Blade \$149*

Offer Code Price Only \$99 + S&P Save \$50

1-800-333-2045

Your Insider Offer Code: SDK120-01

You must use the insider offer code to get our special price.

Stauer®

14101 Southcross Drive W., Ste 155, Dept. SDK120-01 Burnsville, Minnesota 55337 www.stauer.com

*Discount is only for customers who use the offer code versus the listed original Stauer.com price.



California residents please call 1-800-333-2045 regarding Proposition 65 regulations before purchasing this product.

Modern Damascus steel blade 3"; overall 7"
Pakkawood handle with stainless steel bolster & handle top; Leather pouch included

Stauer... Afford the Extraordinary."

Use Generators Safely

Our lineworkers' lives are on the line



MESSAGE FROM GENERAL MANAGER/CEO JEFF LANE

NO SEASON IN TEXAS IS SAFE FROM severe weather. And when one of those destructive storms rolls through our area, lines can go down

and members can lose power—sometimes for an extended period.

During an outage, some folks rely on portable generators while power is being restored. If you use a generator, do you know enough about it to operate it safely?

The safety of our members and our employees is a top priority at Trinity Valley Electric Cooperative, especially during dangerous times. When storms hit our area, we rush to restore power as soon as conditions allow.

Our line crews take necessary precautions before they work on downed power lines, taking care to ensure that a line is deenergized before working on it. But even after these measures, an improperly connected generator can put our workers' lives at risk.

TVEC is proud of our outstanding safety record, but sometimes, no matter how many steps we take to keep everyone safe, the very people we are there to help unknowingly put our lives—and their own—in danger.



Portable generators can prove fatal to lineworkers when used improperly. A generator connected to a home's wiring or plugged into a regular household outlet can cause backfeeding along power lines and electrocute anyone who comes into contact with them—even if the lines seem dead.

TVEC employees are not the only ones in danger when a portable generator is used improperly. Those who operate generators improperly risk being electrocuted, starting fires, damaging property or being poisoned by carbon monoxide. Portable generators can be very helpful during outages. **But it is imperative that you follow these safety guidelines when using one:**

► Never connect a generator directly to your home's wiring unless your home has been wired for generator use, which includes having a transfer switch installed by a qualified electrical contractor. The transfer switch can be used to disconnect your home from the power grid. Connecting the generator to a house's wiring without such a switch can cause current to flow out of your home's circuitry and along power lines, putting at risk anyone who comes into contact with the lines.

► Always plug appliances directly into generators or use heavy-duty, outdoor-rated extension cords. Make sure extension cords are free of cuts or tears and the plug has three prongs. Overloaded cords can cause fires or equipment damage.

▶ Ensure your generator is properly grounded.

► Never overload a generator. A portable generator should only be used when necessary to power essential equipment or appliances.

► Turn off all equipment powered by the generator before shutting it down.


► Only operate a generator on a dry, covered surface outdoors, away from windows and doors.

Always have a fully charged fire extinguisher nearby.

Never fuel a generator while it is operating.

▶ Read and adhere to the manufacturer's instructions for safe operation. Never cut corners when it comes to safety.

We encourage you to protect the well-being and safety of your family during outages and safeguard those who come to your aid during emergency situations. When we work together for safety and the good of our communities, we all benefit.



Did You Know?

Two of the top five biggest wind farms are in Texas: the Roscoe Wind Project in West Texas and the Los Vientos Wind Farm in South Texas.



Power Tip

During the summer, put your grill to use. Cooking outdoors is a great way to save energy and eliminate unwanted heat from cooking indoors.

TVEC Crews Provide Easter Storm Restoration Assistance in East Texas

Lightning and winds caused quite a few outages for the Trinity Valley Electric

Cooperative service area in April, but the most damaging storms formed farther east. Easter Sunday storms caused lengthy outages for members of Wood County Elec-

tric Cooperative, based in Quitman, and Upshur Rural Electric Cooperative in Gilmer. Once all of TVEC's outages were restored, several of our lineman took a brief rest and headed east to help repair the damage in those two areas.

"Cooperation among cooperatives is one of our founding principles. With the 2020 spring storms, WCEC not only sent mutual aid crews to other co-ops, but our co-op was the beneficiary, said WCEC General Manager/CEO Trey Teaff. "In par-

ticular, crews from Trinity Valley EC assisted us after a surprisingly strong storm caused a large amount of damage to our system. The help we received gave us the ability to restore service much quicker than we would have been able to on our own. We are grateful to the crews from TVEC that helped us out, and we will gladly return the favor, should the need ever arise."

Cooperative Principle No. 6– Cooperation Among Cooperatives—means that no co-op stands alone in a time of crisis. TVEC has been on the other end of this sup-



port, most recently after the tornado outbreak in 2017.

TVEC lineworkers making the trip to help included Paul Camacho, Lance Robison, Damian Gwin, Casey Bagwell, Brady Hardy, Carson Handlin, Payden Green, Logan Allen, Andrew Smith, Adrian Patino, Mack Brewer, Hector Zarate, Mauricio Robles, Bryan Hicks, Chance Franks and Troy Tullos.



Easter Sunday storms brought broken poles and downed lines for many in East Texas as shown in these images from Wood County.

TEXAS DIVISION OF EMERGENCY MANAGEMENT

Hurricane Preparedness Guidelines

Preparing for Hurricane Season: June 1-November 30

EVACUATION PLANNING: When a hurricane threatens, listen for instructions from local officials. If they call for an evacuation in your area, get going without delay.

► Discuss evacuation plans with your family before hurricane season, June 1-November 30. Make a checklist of what you need to do before you leave town and review it.

► Monitor NOAA Weather Radio, local TV and radio broadcasts during storm season.

► Prepare an emergency supply kit that includes a radio, flashlight, extra batteries, extra eyeglasses, bottled water, nonperishable food, dry clothes, bedding, insurance information, important documents, medications, copies of prescriptions and special products for babies, seniors, medically fragile family members and pets.

Learn evacuation routes before storm season. When there's a hurricane in the Gulf, keep your gas tank as full as possible. Expect traffic delays in an evacuation.
 Register with the State of Texas Emergency Assistance Registry online at stear. dps.texas.gov or dial 211 to register if you have a disability or medical needs, or if you simply do not have transportation. Gulf Coast residents in evacuation zones who have a disability or medical needs who do not have friends or family to help or do not have transportation should register with STEAR in advance.

DIVISIÓN DE ADMINISTRACIÓN DE EMERGENCIAS DE TEXAS

Directrices para Huracanes

Preparando para la temporada de huracanes desde el 1 de junio hasta el 30 de noviembre

EVACUACIÓN EN CASO DE HURACÁN: Cuándo exista una amenaza de huracán, escuche las instrucciones de funcionarios locales. Cuando llamen para una evacuación en su área, evacue del área lo más pronto posible.

► Discuta los planes de evacuación con su familia antes de la temporada de huracán, que empieza el 1 de junio y termina el 30 de noviembre. Haga una lista de lo que usted debe hacer antes de salir de la ciudad y revísela.

► Escuche la radio y televisión durante la temporada de huracanes.

Prepare un equipo de emergencia que incluya un radio, linterna, repuesto de baterías, anteojos extras, agua embotellada, alimentos no perecederos, ropa extra, ropa de cama, información de seguro, documentos importantes, medicinas, copias de recetas medicas y productos especiales para bebés, las personas mayores, miembros de la familia médicamente frágiles y mascotas.

► Aprenda sus rutas de evacuación antes de la temporada de huracanes. Cuando haya un huracán en el Golfo, mantenga el tanque de gasolina lleno. Esté consiente de que habrá demoras de tráfico.

► Puede regístrese con el State of Texas Emergency Assistance Registry en la página web, stear.dps.texas.gov, o llamando al 211 para registrarse si usted tiene una discapacidad o necesidades médicas o si simplemente no tiene transporte. Los residentes que viven en la Costa del Golfo en zonas de evacuación con una discapacidad o necesidades médicas quienes no tienen amigos o familiares para ayudarles o no tienen transporte deben registrarse con STEAR por adelantado.

Win \$25 Just for Reading

Somewhere, hidden on pages 18-23, is a TVEC account number. Read closely. If the account number is yours, contact the Member Services Department by June 30 to receive a \$25 credit on your electric bill. Don't miss out—you could be a winner!





Ladder Safety

IT'S REAL SIMPLE: WHEN YOU ARE working on a ladder, never work around power lines.

If you touch a power line, even just for a second, it could very well be the last thing you ever touch. So we simply can't stress this enough: Keep your ladder, your tools and most important—yourself far away from power lines.



Repair or Replace? The Appliance Dilemma



THE REPAIR-OR-REPLACE CHALLENGE

APPLIANCE	AVERAGE LIFE EXPECTANCY	AVERAGE COST TO REPLACE	AVERAGE COST TO REPAIR
Stove/oven	13–17 yrs for electric range	\$400-\$1,400	\$100-\$200
Wachor	10 17 years	\$400 \$000	¢50_\$150

Washer	10-13 years	\$400-\$900	\$50-\$150
Dryer	13-14 years	\$400-\$900	\$100-\$400
Refrigerator	13-17 years	\$500-\$2,000	\$200-\$400
Dishwasher	9–10 years	\$300-\$700	\$150-\$250

DECIDING TO FIX A LARGE HOME APPLIANCE OR BUY A NEW ONE

instead often becomes a time-consuming, stress-inducing riddle—compounded by the fact that it could become an expensive mistake in the long run.

It can be one of the toughest decisions for a homeowner, and no matter how you look at it, some complicated math is involved. If you're looking for a quick answer, here's a good rule of thumb: Do not spend more than 50% of the cost of a new product on the repair of an old one. This is not a hard and fast rule but a guideline to consider.

Appliances are designed by manufacturers to last a certain amount of time, but some may last longer or shorter than expected, just like any other product. Here are a few things to consider as you ponder your decision to repair or replace.

Are you planning to move soon? If $\operatorname{so}, \operatorname{you} \operatorname{may} just$ want to

manufacturer's suggestions. 60184855001

How old is the appliance? As appliances age and get closer to the end of their expected life span, major repairs become less and less cost-effective. Replacing an older, inefficient appliance with a newer, more energy-efficient model may qualify you for a rebate and will definitely reduce utility bills.

Is this the first time the appliance has needed repair or the 10th? Several repairs over the past few years are a sign that it might just be time to replace the older appliance, as the probability of yet another repair call in the future goes up.

Is the appliance still under warranty? Be sure to check that first. If your appliance is under warranty (many manufacturers offer a 12-month warranty), pursue the repairs or replacement through a factory-authorized repair center to prevent voiding the warranty.

keep the appliance functioning until you're gone. If you think you're there for the long haul, replacement may be a better option.

Do you think you'll be remodeling at some point soon? If so, hold off until you can plan for all new appliances as part of the remodel. Most people don't like mismatched appliances, so if you are going to replace one, you're probably going to want to purchase the others in the set (washers and dryers, for instance).

How much wear and tear do you put on the appliance? If it's an appliance you use almost every day, you can of course anticipate it might need professional repair sooner than if you only occasionally use it.

According to *Consumer Reports*, washers used seven or more times per week are almost twice as likely to require repair as washers used three or fewer times per week. But infrequently used machines benefit from regularly scheduled maintenance, so be sure to have them serviced and maintained in accordance with their 50184855001

Trinity Valley Electric Cooperative



Notice of Board Election

Trinity Valley Electric Cooperative will hold an election for the board members representing districts 1 (incumbent: Carolyn Minor), 4 (incumbent: Jo Ann Hanstrom) and 5 (incumbent: Ed Reeve) at the annual meeting to be held in October. As a member, if you are interested in having your name placed before the Nominating Committee to represent district 1, 4 or 5 as a director, you must complete a nomination form. Qualifications are included on the form. Contact Leah Bass at (469) 376-2297 for information on how to obtain a nomination form. Forms must be received at the TVEC headquarters office in Kaufman by 4:45 p.m. on July 1, 2020.



TVEC Board Districts 1, 4 and 5

Find more detailed district maps on tvec.net. Call TVEC Member Services at (800) 766-9576 to verify your board district.



Operating in Anderson, Dallas, Henderson, Hunt, Kaufman and Van Zandt counties

BOARD OF DIRECTORS

Howard Tillison, Chairman, *District 6* Carolyn Minor, Vice Chairwoman, *District 1* Jo Ann Hanstrom, Secretary, *District 4* Jerry Priest, *District 2* Paul Weatherford, *District 3* Edward Reeve, *District 5* David Lang, *District 7*

GENERAL MANAGER/CEO Jeff Lane

Kaufman District Headquarters 1800 E. Highway 243, Kaufman

Athens District Office 909 W. Larkin St., Athens

Cedar Creek District Office 1012 W. Main St., Ste. 102 Gun Barrel City

Wills Point District Office 582 N. Fourth St., Wills Point

Lobby Hours Monday-Friday, 8:15 a.m.-4:45 p.m.



Contact Us

For information during office hours and outages after hours

CALL US

(972) 932-2214 local or 1-800-766-9576 toll-free

24-HOUR AUTOMATED ASSISTANCE 1-800-720-3584

24-HOUR OUTAGE REPORTING 1-800-967-9324


FIND US ON THE WEB AT tvec.net

TVEC Charitable Foundation



VEC Your Generosity In Action

THE TVEC CHARITABLE FOUNDATION recently awarded four grants totaling \$8,500. Recipients of the grants include:





ATHENS

St. Vincent de Paul of St. Edwards Conference Athens. \$1.000

COVID-19 Bill Payment Assistance, Food Grants

With the ongoing effects of business shutdowns and government stay-at-home requirements, the Trinity Valley Electric Cooperative Board of Directors in April again approved Operation Round Up[™] funding grants to assist TVEC members.

At their regular April TVEC Charitable Foundation board meeting, board members approved an additional \$5,000 in grants to organizations that offer utility bill payment assistance, and \$10,000 in donations to area food banks.

"We are continuing to monitor and respond to this pandemic. As the crisis continues, these grants will assist TVEC members and the communities we serve," said TVEC General Manager/CEO Jeff Lane. "The TVEC Board of Directors has been very proactive in doing what they can to assist our members and communities. This kind of direct support is just one of the more visible things, but there is a lot of work going on to ensure that the co-op continues to meet the needs of our members going forward." These grants follow \$15,000 in bill payment assistance grants that were disbursed in March, for a total of \$30,000 in direct assistance for TVEC-area charities related to the COVID-19 pandemic.

The TVEC Charitable Foundation is funded entirely by TVEC members who participate in the Operation Round $\mathrm{Up}^{\scriptscriptstyle\mathrm{TM}}$ program, rounding up each month's electricity bill to the next dollar. Since 2013 the effort has generated more than \$2 million in grants to charitable organizations that operate in the TVEC service area.

For more information about the TVEC Charitable Foundation and for a list of area bill payment assistance organizations, visit tvec.net.

Founded in 2013, the TVEC Charitable Foundation is an independent, nonprofit organization. The foundation was created to serve the community and help improve the quality of life for residents in our service area. The foundation is funded entirely by donations from TVEC members who participate in Operation Round Up. For more information, please call 1-800-766-9576 or visit tvec.net.

for Quail

<u>Bobwhite Brigade, dba Texas</u>

Brigades, Athens, \$1.000

PALESTINE

Another Culture

An author studied family histories and perspectives of the Hill Country community known as the cedar choppers

BY KEN ROBERTS

LET ME BEGIN WITH A STORY FROM 1963, when we were seniors at Austin High two couples looking for something different to do on a summer night. We drove out U.S. 183 toward Burnet and came upon the Hilltop Inn, all lit up with lots of cars and trucks parked outside.

The people inside—the picture is etched in my mind—were dancing. There were couples, but there were also women with women and children with children. Some women were—I swear—wearing gingham dresses and bonnets.

A man inside stepped in front of us. He looked us up and down. We were wearing shorts, and not just any shorts but the newest rage, madras plaid shorts. He said, "You're not welcome here," and shut the door.

We had stepped into the world of the cedar choppers. Decades later, I would spend about five years researching the history of this community for my book, *The Cedar Choppers: Life on the Edge of Nothing.*

The cedar choppers were descendants of Scots-Irish immigrants who had migrated from the hills of Appalachia after the Civil War. They replicated their Appalachian way of life in the cedar brakes of the Texas Hill Country, where they raised large families in shabby housing without plumbing and survived by growing some corn, raising some stock, hunting, making moonshine and turning cedar into charcoal and posts.

When the agricultural economy of the South crashed during the Depression and farmers left in droves, this lifestyle enabled them to hang on. As late as 1941, an Austinite could still marvel that "within sight of the Capitol dome live mountaineers who speak a dialect and get their water from springs," according to a passage in the book *Texian Stomping Grounds*.

Mountain cedar (Ashe juniper) had always been valuable because it has a heart of dark, oil-permeated wood that lasts for decades. When farms were turned to pasture after World War II, the demand for cedar fence posts soared. With nothing but an old truck and an ax, a man could make as much money in two days cutting cedar as a week working in one of the local quarries.

Cedar choppers were some of the most independent laborers in America: They had no boss, no land to farm, and they could sell their cedar anywhere. They took orders from nobody, accepting the money society offered but rejecting its routines. Their defining characteristics became fierce independence and a combative directness in dealing with the outside world.

The emergence of Austin as a metropolitan area brought cedar choppers and their coarse ways into stark contrast with the genteel urban population. "Cedar chopper" became a pejorative term, like Okie in California. Strong as they were from cutting cedar with an ax, they didn't hesitate to fight back. Frank Wilson, who knew cedar chopper families, said in a 1978 interview at the Austin History Center, "They were very independent and very proud people—and aggressive, very aggressive." This clash of cultures became the story I wanted to tell.

My first interview was with Ronnie



Earl and Leona Townsend and family, cedar choppers in Marble Falls.

Roberts, who as a kid had loaded cedar onto trucks at his grandparents' yard in Oak

Hill, then a community southwest of Austin. He told me that his father, grandfather and great-grandfather had all been cedar choppers, living along Barton Creek, west of Austin. His dad owned a cedar yard outside Kerrville and was an upstanding citizen and a deacon of the church. But Ronnie's older brother died at 6 of a brain tumor, and things fell apart. His dad started drinking, and his mom committed suicide. In 1958, Ronnie and his three sisters moved in with their grandparents at the cedar yard.

I was stunned by his honesty and by the responsibility of telling his and other stories—not in generalities but as actual events in the lives of people whose parents, grandparents and great-grandparents had grown up in the hills, worked together, intermarried and raised families. To have a chance of understanding them, I knew I had to know these connections. I had to create a big family tree. By the time I finished over a year later, it encompassed more than 2,500 related individuals and demonstrated that most of the cedar choppers in the Hill Country counties were kin to one another.

As I got to know them better, I became more direct as I gathered oral histories. I asked Alice Patterson, "Did y'all ever feel, when you went into Austin, that some of the people in Austin kind of looked down at you as country folk?"

She replied, "You know what? It didn't bother me. They do. They did."

"They did?"

"Yeah, they did. And I didn't know it."

I asked Don Simons, "How did you guys feel when you came into town and you saw these nice green lawns, and these guys walking around with their white golf shoes on. What did you think about that?"

"Terrible," he replied. "When you didn't have no shoes. And the end of your toes were bloody because you stubbed them on the rocks. You felt terrible because people looked at you. They don't know how to deal with you. Very degrading."

They wanted to talk about their lives and share the uniqueness of their upbringing and what it was like to grow up working in the brakes. They were proud of their fortitude and far enough from some of the painful aspects that they could talk openly.

The heyday of the cedar choppers that began in the 1940s ended abruptly with the introduction of steel fence posts in the 1960s, but the story lives on.

Ken Roberts, a member of Pedernales EC, has lived on a ranch outside Liberty Hill for the past 45 years. He retired as a professor from Southwestern University, where he researched the effects of economic change on rural people in Mexico and China. Contact him at thecedarchoppers.com.

SUMMER SAVINGS!



www.ddmbuildings.com





CALL US, DON'T WAIT ANOTHER DAY.

Our products have been made in Texas since 2006. We customize, so why pay for something you don't want? Get exactly what you want at an affordable price. So stop struggling and start enjoying your bath again. Call us for an in-home no-pressure presentation. What do you have to lose?

Visit our showroom at 311 Kings Plaza in Granbury.

888-825-2362 www.bestbuywalkintubs.com



NORTH TEXAS AUDIENCE Circulation 545,700 • Readership 1,255,100

If North Texas Is Your Market, We've Got You Covered.

Target customers close to home with the North Texas advertising section of *Texas Co-op Power*. Be part of a statewide magazine—without the statewide cost. Call or email today.

TexasCoopPower

Call: Elaine Sproull at (512) 486-6251 Email: advertising@TexasCoopPower.com





BECOME A VOLUNTEER FIREFIGHTER AND SERVE YOUR COMMUNITY



THE STATE OF TEXAS NEEDS VOLUNTEERS

Go online or call to apply today VOLUNTEERFIREFIGHTER.ORG 855.VOL.FIRE

LOW COST Mobile Home Insurance

Covered with a national carrier? Get your Declaration Page & call to compare!





Submit your best recipes for a chance to win \$500 and a *Texas Co-op Power* apron!

Upcoming Contests

NOVEMBER ISSUE Cookie Swap Deadline: June 10

DECEMBER ISSUE The Main Event Deadline: July 10

ENTER TODAY AT TexasCoopPower.com



Every month, Focus on Texas features Texas photos submitted by our readers. Send us your best photos for a chance to see your entry in the magazine!

Upcoming Contests

OCTOBER ISSUE Selfies Deadline: June 10

NOVEMBER ISSUE Extremes Deadline: July 10

ENTER TODAY AT TexasCoopPower.com

An Alternate Reality

John Howard Griffin darkened his skin to try to understand racial attitudes in the South

BY MELISSA GASKILL

WITHOUT BECOMING A BLACK MAN, author John Howard Griffin inquired in 1959, how could a white man hope to learn the truth about racial suppression? So, Griffin used medication to temporarily darken his skin and then traveled through the South as a black man for more than a month. His experiences formed the basis for *Black Like Me*, his 1960 book that has sold more than 10 million copies.

June 16 marks the 100th anniversary of Griffin's birth in Dallas. He was educated in France and spent time in an abbey contemplating a religious vocation, then served in the U.S. military 1942–1945, suffering a shrapnel injury that caused him to lose his sight.

He lived with his parents in Mansfield until he married Elizabeth Holland in 1952. Five years later, Griffin's sight returned, and he described the experience in the book *Scattered Shadows* and in stories for *The Dallas Times Herald*. He also wrote syndicated columns for the International News Service and King Features and became an accomplished photographer.

In an epilogue for a later printing of *Black Like Me*, Griffin wrote, "I learned within a very few hours that no one was judging me by my qualities as a human indi-

TexasCoopPower.com

WEB EXTRAS
▶ Read this story on our

website to see more photos.



John Howard Griffin, left, shares a meal at Sterling Williams' shoeshine stand.

cluding Martin Luther King Jr. Griffin received

Griffin received death threats and washanged in effigy

in Texas, causing him to move his family to Mexico for nine months. He eventually cut back on his speaking, saying he found it absurd to presume to speak for black people when there were superlative black voices to do so.

Griffin developed diabetes and died in 1980 at age 60. His friend Robert Bonazzi, who later married Elizabeth, wrote several books based on Griffin's journals. "He felt like he had an effect with his efforts, certainly back then," Bonazzi says from his home in Austin. "Not too many white men would take on a black look and venture out into the world. It was brave and reckless, but he thought it was time for a white man to experience what a black man did, and there was only one way to do that." Julie Hudson specializes in African American women's literature at Huston-Tillotson University in Austin. "I think the book is important," she says, "especially for a white audience, because it provides some insight into what it means to be black in America and into the issue of race and the implications of racism and hatred. There was so much anger in his community [in response to the book] because he was presenting the truth to people who didn't want to face it, or didn't care, or were embarrassed by it."

Of course, she adds, Griffin always knew that he could return to his white life, which likely informed his writing. And while his family did have to flee, the furor died down and they were able to return home.

"The book still resonates today," says Bonazzi. "He is much less known than he should be."

Read more about **Melissa Gaskill**'s work at melissagaskill.blogspot.com.

_	Special Offer for New Customers Only				
YES! Please send me the complete 3-coin set of reprocessed 1943 Steel Cents for ONLY 52.95 – regularly 54-95, plus REE shipping limit 5 sets). Also send my FREE Uncirculated 2010 Union Shield Cent (1 per customer, please).					
Add Custom Display Folders for 1930-1958 Lincoln Cents and SAVE 25% at \$2.95 - reg. \$3.95					
	ORDERS MUST BE RECEIVED WITH	N 30 DA	YS		
QTY	DESCRIPTION	PRICE	TOTAL		
	3-coin set of 1943 Steel Cents (limit 5 sets)	\$2.95			
	Display Folders — (regularly \$3.95)	\$2.95			
FR	EE Shipping! TO	OTAL \$			
Check payable to Littleton Coin Co. Charge my: □ VISA □ MC □ AMEX □ DISC Card #: Exp. Date □ / □					
NamePlease print clearly					
City_	State	Zip			
E-Mail Please send coupon to: Dept. 5TW400 Littleton 1309 Mt. Eustis Road of Coin Company® Littleton NH 03561-3737					
FREE GIFT when you order within 30 days A historic Uncirculated 2010 Lincoln cent – first with the Union Exided rearress					



Complete Set of America's only Steel Cents! (Struck only in 1943)

Get a prized complete set of one-year-only Steel cents, struck only in 1943 to save copper for military materials during World War II. These unique, historic coins issued over 75 years ago are now in great demand among collectors! Your complete 3-coin set will contain one Steel cent from each U.S. Mint that struck them – Philadelphia, Denver and San Francisco. Plus, each coin has been expertly reprocessed to restore its original brilliance.



02020

Complete Set ONLY \$2.95 plus FREE Shipping! Order your complete 3-coin set of historic 1943 Steel cents today for ONLY \$2.95

1943 Steel cents today for ONLY \$2.95 and **SAVE!** You'll enjoy Free Shipping to your

home. Plus, order within 30 days and get a

FREE Uncirculated 2010 Lincoln Shield Cent! You'll also receive our fully illustrated catalog, plus other fascinating selections from our Free Examination Coinson-Approval Service, from which you may purchase any or none of the coins – return balance in 15 days – with option to cancel at any time. **Order today!**

45-Day Money Back Guarantee of Satisfaction



\$29.95

Give friends and family the Best of Texas.

Texas Co-op Power presents a collection of best-loved recipes from two of our most popular cookbooks ever, the *Typically Texas Cookbook* and *The Second Typically Texas Cookbook*.

This cookbook is filled with more than 700 recipes, including more than 300 dessert recipes.

Order online at TexasCoopPower.com and put *The Best of Typically Texas Cookbook* in your kitchen for only \$29.95 (price includes tax, shipping and handling).

To order by mail, send a check or money order payable to TEC for \$29.95 to Best of Typically Texas Cookbook, 1122 Colorado St., 24th Floor, Austin, TX 78701.

From the publishers of Texas Co-op Power

Please allow 4-6 weeks for delivery.

30 Texas Co-op Power June 2020



Texas Wine Harvest

A FEW YEARS AGO, I WAS LUCKY enough to go on a tour of Lubbock-area wineries. Because of the High Plains' semiarid climate, the region is ideal for viticulture and is now one of the top wine-producing areas in the country.

Mediterranean varietals love the Texas heat, so look for viognier, roussanne, marsanne, vermentino and trebbiano for white wines and tempranillo, tannat, mourvèdre, grenache and sangiovese, among others, for reds, says certified wine educator Denise Clarke. While these wines may not be as familiar or easy to pronounce, give them a try and see what Texas has to offer.

A great way to add wine to your table is with sangria, the ultimate summer drink that is endlessly customizable. Sangria is most often made with red wines, but here I've used a Texas rosé to pair with juicy summer fruits. Making it ahead of time ensures the flavors from the fruit and wine are well blended.

MEGAN MYERS, FOOD EDITOR

Rosé Sangria

- 1 bottle (750 milliliters) rosé wine
- 1 cup orange juice
- 1/4 cup vodka
- 1 cup quartered strawberries
- 2 peaches, sliced
- ¹/₂ cup raspberries

 Combine all ingredients in a large pitcher and stir well. Cover and chill at least 2 hours or until ready to serve.
 To serve, stir sangria to recombine any settled juices. Fill glasses halfway with ice, then pour in sangria. Use a ladle or serving spoon to add an extra scoop of fruit from the pitcher into each glass and serve. ► Serves 6.

Follow along with **Megan Myers** and her adventures in the kitchen at stetted.com, where she features a recipe for Lemon Sage Mustard.

Texas Wine Harvest



THIS MONTH'S RECIPE CONTEST WINNER

MELODY YUHN | CENTRAL TEXAS EC

This succulent lamb stew is even better the next day, so don't worry about any leftovers going to waste. Yuhn recommends using a sangiovese or tempranillo in the stew and to pair with the final dish.

Lamb Stew

- 4 ounces bacon, chopped into ¼-inch strips
- 2 pounds boneless leg of lamb or lamb shoulder, trimmed of excess fat, cut into 1½-inch pieces
- 2¹/₂ teaspoons sea salt, divided use
- 1½ teaspoons ground black pepper, divided use
- ¹/₄ cup flour
- 1 large yellow onion, diced
- 4 cloves garlic, minced
- 1¹/₂ cups Texas red wine
- 1 pound button mushrooms, thickly sliced
- 4 cups beef broth or stock
- 1 tablespoon tomato paste
- $\frac{1}{2}$ teaspoon dried thyme
- 2 bay leaves
- 1¹/₂ pounds small yellow potatoes, halved or quartered into 1-inch pieces
- 4 medium carrots, peeled and cut into ½-inch pieces
- 1/4 cup finely chopped parsley, for garnish

1. Preheat oven to 325 degrees. In a 5-quart Dutch oven over medium heat, sauté bacon until browned and fat is released. Using a slotted spoon, transfer bacon to a large plate. Do not wipe out pot.

2. While bacon cooks, season lamb pieces with 11/2 teaspoons salt and 1 teaspoon pepper. Sprinkle with flour and toss to coat.

3. Cook lamb in two batches in hot bacon grease over medium heat until browned (3–4 minutes per side) then transfer to the plate with bacon. Add diced onion to the pot and sauté 2 minutes. Add garlic and cook another minute, stirring constantly. Add wine, scraping the bottom of the pan to deglaze. Add sliced mushrooms, bring to simmer, then cook uncovered 10 minutes.

 Return bacon and lamb to pot and add broth, tomato paste, 1 teaspoon salt, 1/2 teaspoon pepper, dried thyme and bay leaves. Stir in potatoes and carrots, making sure potatoes are mostly submerged in liquid, and bring to a boil.
 Cover, carefully transfer to oven and cook 1 hour 45 minutes. Garnish with parsley when serving. ► Serves 8.

> COOK'S TIP Prepare this recipe in a pressure cooker to save time. Use the sauté setting for the first few steps and set for 40 minutes at high pressure with a natural pressure release.

\$500 Recipe Contest

The holidays are a perfect time for a **Cookie Swap**. Share your go-to swap recipe with our readers. Enter our November contest by **June 10**. Featured recipes will receive a special *Texas Co-op Power* apron.

ENTER ONLINE at TexasCoopPower.com/contests; **MAIL** to 1122 Colorado St., 24th Floor, Austin, TX 78701; **FAX** to (512) 763-3401. Include your name, address and phone number, plus your co-op and the name of the contest you are entering.

Plum Sorbet With Wine

BARBARA REISS | PEDERNALES EC Taste the plums before making this; their sweetness will determine the amount of sugar to use.

- ³/₄-1 cup sugar, depending on the sweetness of plums
- 1 pinch kosher salt
- ³⁄₄ cup water
- 3 cups peeled, pitted and chopped red plums (about 3-4 large plums)
- 2 tablespoons orange juice
- 1 tablespoon orange zest
- 1 teaspoon vanilla extract
- 1 teaspoon cinnamon
- 1 cup chilled dry white wine, such as sauvignon blanc

1. In a large saucepan over medium heat, dissolve sugar and salt in water, then bring syrup to a boil.

2. Stir in plums and cook, stirring frequently, while mashing plums with a potato masher until the mixture is the consistency of very thick honey, about 5–10 minutes.

3. Let cool, then purée using a standard or immersion blender. Pour mixture into a bowl that has a pour spout and refrigerate 2–3 hours or overnight.

4. Once chilled, add juice, zest, vanilla and cinnamon to mixture. Whisk to blend well.

5. Transfer mixture to an ice cream maker and process according to manufacturer's instructions. After about 15 minutes (when mixture is beginning to freeze), pour wine into mixture slowly. Process until entire mixture is frozen. Serve immediately, or transfer to another container to freeze.

Makes 2 pints.

Chicken Breast With Sun-Dried Tomato Cream Sauce

LAMONT PETERSEN | NAVARRO COUNTY EC Petersen recommends pairing with McPherson Cellars albariño, a white wine that is perfect for chicken dishes.

- 1 pound skin-on chicken breasts or thighs, fat trimmed on thighs
- 1/4 teaspoon salt, divided use
- ¼ teaspoon pepper, divided use
- 2 tablespoons oil from jar of sun-dried tomatoes

- 1/2 cup oil-packed sun-dried tomatoes, drained and sliced
- 1/2 cup finely chopped shallots
- ¹/₂ cup dry white wine
- 1/2 cup heavy cream
- 2 tablespoons chopped fresh parsley

1. Sprinkle chicken with half the salt and pepper and set aside.

 Heat oil in a large skillet over medium heat. Add chicken skin-side down to skillet and cook until golden brown, about 15 minutes. Turn chicken and cook another 15–20 minutes, until it reaches 165 degrees in the thickest part. Transfer to a plate and cover to keep warm.
 Add sun-dried tomatoes and shallots to the pan. Cook, stirring, 1–2 minutes.

4. Add wine to pan and scrape up any browned bits to deglaze. Continue to cook until the liquid has mostly evaporated, about 2 minutes.

5. Reduce heat and stir in cream, any accumulated juices from the resting chicken and the remaining salt and pepper. Simmer about 2 minutes, until

slightly thickened.

6. Serve chicken over pasta or rice with the pan sauce and top with parsley. ► Serves 4.

COOK'S TIP You can use onion in place of the shallots. If you do, add a finely chopped clove of garlic.

Gary's Wino Burgers

GARY HEATHCOTT | SAN PATRICIO EC

While the recipe calls for zinfandel or cabernet sauvignon, Heathcott recommends serving the burgers with a pinot noir.

- 1¹/₂ cups red wine, such as zinfandel or cabernet sauvignon
- 2 tablespoons finely chopped sweet onion
- 2 tablespoons (1/4 stick) butter
- 2 teaspoons chopped rosemary
- 1¹/₂ teaspoons brown sugar
- 1¹/₂ tablespoons olive oil
- 4 ounces portobello mushrooms, sliced
- 2 cloves garlic, minced
- $1\frac{1}{2}$ pounds lean ground beef
- 1 teaspoon salt

- 1 teaspoon ground black pepper
- $\frac{1}{2}$ cup blue cheese crumbles
- 4 large sesame buns
- 4 lettuce leaves
- 1 tomato, sliced

 In a medium saucepan, bring wine, onion, butter, rosemary and brown sugar to a boil. Reduce heat to medium-low and simmer about 30 minutes, until liquid is reduced to 1/3 cup. Remove from heat.
 In a small skillet, heat oil. When shimmering, add mushrooms and sauté until tender. Stir in the garlic and sauté for another minute or until fragrant. Set aside.

3. Place ground beef in a medium bowl and mix with salt, pepper and wine sauce. Form into 4 patties and place on a hot grill. Cook burgers to about 145 degrees. Place a spoonful of blue cheese on top of each burger and continue to cook to about 155 degrees for mediumwell doneness.

4. Dress burgers on toasted buns with mushrooms, lettuce and tomato.

Serves 4.

TEXASCOOP POWER

NEXT MONTH

PALO DURO LOVE LETTERS Georgia O'Keeffe's paintings captured the Panhandle; her wistful writings brought it to life.

NO LONGER A YANKEE After a half-century here, a Michigan native decides she can call herself a Texan.

Look for additional content online **TexasCoopPower.com**



<image><text><text>

TEXASCOOPPOWER

Nominate someone today!

Tell us about somebody who improves the quality of life in your community. Email your nomination to people@texascooppower.com. Include the person's name, co-op affiliation and a short description of his or her work in the community. Featured nominees will receive a \$100 donation for their cause.

State Parks

Our parks offer so many options for adventure. Take in the views as readers enjoy rock climbing, camping, stargazing and more. **GRACE FULTZ**

WEB EXTRAS ► See Focus on Texas on our website for more photos from readers.





▲ APRIL COKER, Wood County EC: Coker's 1962 Scotsman Scotty "Miss Millie" all decked out for the holidays at Tyler State Park.

◄ CHARLES BAXTER, CoServ: "Capitol Mesa and moon in Palo Duro Canyon State Park."



▲ **STEVE COYLE**, Pedernales EC: "Anyone who says Texas doesn't have nice fall colors just hasn't looked in the right place. Although the fall colors were past their prime in many parts of Martin Dies Jr. State Park during our visit, there were still a few pockets."

► ELLEN BEAR, Concho Valley EC: "I was at San Angelo State Park when these javelinas appeared to snack on the birdseed."



AROUND TEXAS ► TCP's monthly list of local events has been suspended due to COVID-19 cancellations. Always call or check an event's website for scheduling details.



TRAVIS LACOSS, Pedernales EC: "Hiking to Big Cave at Palo Duro Canyon State Park."







▲ VALERIE JOHNSON, Pedernales EC: "Quiet and shade on Caddo Lake."

UPCOMING CONTESTS

OCTOBER SELFIES	DUE JUNE 10		
NOVEMBER EXTREMES	DUE JULY 10		
DECEMBER ON WHEELS	DUE AUGUST 10		

Enter online at TexasCoopPower.com/Contests.



Satisfaction Guaranteed or Return For Your Money Back



Hit the Road With Chet Garner

Orange Inspiration

Houston folk art installation is a mashup devoted to its creator's favorite fruit

As SOMEONE WHO GREW UP IN SOUTHeast Texas, I know the heat and humidity can drive a person to the brink of insanity. I believe it can also fuel an intense creativity and artistic vision. Mix this inspiration with lots of vitamin C, and you have the formula for one of the strangest art installations in the world: the Orange Show.

After navigating Houston's urban maze, I turned into a neighborhood near the University of Houston, searching for a building-sized work of art. Even though I could see only modest midcentury houses, my phone assured me I was headed in the right direction. Then I found it: one of the state's preeminent folk art installations. From the street, its colorful wrought-iron railings and white stucco walls made it resemble an abandoned carnival attraction. I imagined circus music as I stepped inside the Orange Show, but what I experienced was beauty and intrigue.

The installation began to take shape in 1956, when postal worker Jeff McKissack decided that the world needed to know about the health benefits of his favorite fruit and how hard work and good nutrition were the secret to a long and productive life. Even though he had no formal training in the arts, McKissack picked up scraps of lumber from trash piles and shopped flea markets and, piece by piece, created a maze of staircases, doorways and stages. It's an orangethemed fantasy world.

Past the front gate, every turn revealed diagrams of orange-promoting propaganda. Phrases like "Go Orange. Be Strong" and "Love Me Orange" were inscribed in mosaics across the walls. Dioramas housed a halfdozen mannequins dressed in seemingly



Orange is the new Chet at Houston's Orange Show. unrelated clothing: One with a hook for a hand stood near a clown who had found

happiness by drinking cold, fresh orange juice. Another was Santa's son, in full Christmastime regalia, hoping to plant oranges for everyone. Each display balanced between charmingly whimsical and downright creepy.

Outside, I climbed strange staircases and discovered two open-air stages surrounded by 80 metal tractor seats. Above the stages fluttered 45 metal birds and 10 waving Texas flags. The largest arena was a "pond" that didn't hold water but did hold a stationary boat. What baffled me more than the art was the fact that McKissack had welded, paved and painted the entire experience by himself.

McKissack lived next door to his creation and worked tirelessly on the project until his death in 1980. Soon after, Houston's art community formed a trust to steward the property. Today, the Orange Show Center for Visionary Art makes the art experience—and visionary art—accessible to the public. Nearby is the foundation's newest project, Smither Park, with meandering paths and bright, mosaiccovered walls created to honor McKissack.

Some folks might wonder why this mashup of materials should be considered art, but that's what makes folk art so amazing. It's usually created by artists without formal training. Did McKissack know that he was creating art? Maybe not. But there's no doubt he loved building it and sharing both his talents and love for citrus with the world.

Walking through the Orange Show is a stroll through the creative process. It's weird. It's wonderful. And it's confusing. I left not really knowing what I had just experienced, and I was thirsty for a big, cold glass of orange juice.

Chet Garner shares his Texplorations as the host of *The Daytripper* on PBS.

WEB EXTRAS ► Read this story on our website to see Chet's video of the Orange Show. Call or go online to plan a visit.



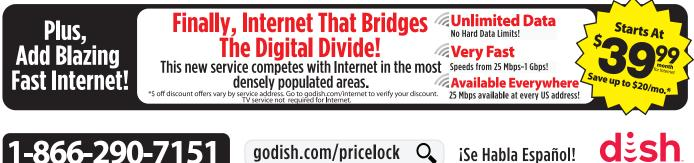
Same Bill. Same Price. Month. For 2 Years. Every



No Hidden Fees!

- No 1st Receiver Fee
- No HD Fee
- No Price Increases for 2 Full Years
- ✓ Includes 190 Channels with Locals Includes Hopper Smart HD DVR Includes Voice Remote Requires internet connected Hopper Includes HD Programming Includes One TV, Add More for \$5 Includes NETFLIX Fully Integrated Netfix subscription required. Includes FREE Premium Channels After 3 mos. you will be billed \$20/mo unless you call to cancel 🔍 🙀 🖅 🔤 💾 🔘 nick 🖉 🕬 SYFY 🛑 🌒 FOX CUU 👫 UA 👜 1 🔂 FOX

Plus, Add Blazing Fast Internet!



Authorized Retaile

plus

*Prices include Hopper Duo for qualifying customers. Hopper, Hopper w/Sling or Hopper 3 \$5/mo. more. Upfront fees may apply based on credit qualification. Fees apply for additional TVs: Hopper \$15/mo., Joey \$5/mo., Super Joey \$10/mo. All offers require credit qualification, 2-Year commitment with early termination fee and eAutoPay. Offer for new and qualifying former customers only. Important Terms and Conditions: Qualification: Upfront activation and/or receiver upgrade fees may apply based on credit qualification. Offer ends 7/10/19. 2 Year Commitment: Early termination fee of \$20/mo. remaining applies if you cancel early. Included in 2-year price guarantee at \$59.99 advertised price: America's Top 120 programming package, local channels, HD service fees, and Hopper Duo for 1 TV. Included in 2-year price guarantee for additional cost: Programming package upgrades (\$69.99 for AT120+, \$79.99 for AT200, \$89.99 for AT250), monthly fees for upgraded or additional receivers (\$5-\$7 per additional TV, receivers with additional functionality may be \$10-\$15). NOT included in 2-year price guarantee or advertised price (and subject to change): Taxes & surcharges, add-on programming the superaction of the superaction ming (including premium channels), DISH Protect, and transactional fees. Premium Channels: 3 Mos. Free: After 3 mos., you will be billed \$20/mo. for Showtime and DISH Movie Pack unless you call to cancel. Gift and Pre-paid Cards: Courtesy of GoDISH.com for credit-qualified customers. Customers who do not qualify may be eligible for a secondary gift offer. Cards are issued by Citibank, N.A. pursuant to a license from Visa® U.S.A. Inc. and managed by Citi Prepaid Services. Cards will not have cash access and can be used everywhere Visa® debit cards are accepted. Cards expire 6 months from date issued. Mail-in redemption form is required within 60 days of qualified activation to receive gift. Customer account must be current and in good standing at the time of redemption. Allow 6-8 weeks for delivery of gift. Other: Netflix streaming membership required. All packages, programming, features, and functionality and all prices and fees not included in price lock are subject to change without notice. After 6 mos., if selected you will be billed \$9.99/mo. for DISH Protect Silver unless you call to cancel. After 2 years, then-current everyday prices for all services apply. For business customers, additional monthly fees may apply. Free standard professional installation only. SHOWTIME is a registered trademark of Showtime Networks Inc., a CBS Company. © 2019 GoDISH.com. All rights reserved. Internet speeds, prices, and providers vary by customer address. \$39.99 price refers to 25Mbps plan. Restrictions apply. 25 Mbps internet service available nationwide, but may become temporarily unavailable to certain addresses based on local beam capacity. Availability is subject to change without notice. Internet not provided by DISH and will be billed separately. Call for details.

WANTED: DEMO HOMESITES FOR 2020 SEASON











Display one of our beautiful Kayak maintenance-free pools and save \$\$\$! CALL NOW to qualify for this limited opportunity!

1-800-794-6839 www.swimtexsun.com



- Save Money: \$1000-\$4000 Instant Rebate
- Financing Available/Pre-Approvals
- We Consider Anything Of Value On Trade

SWIM TEXSUN STAYcation In Your Own Backyard!

AMERICA'S BEST BUILT POOL-WE GUARANTEE IT!

If within 30 days after your purchase of an Award Winning Kayak Pool, you find another brand name pool with all of Kayak's features and benefits, we'll refund 100% of your purchase price, plus we'll give you the Kayak Pool **ABSOLUTELY FREE!**